Internal side mounting on tank through Ø16mm hole

Datasheet B.02/Jan2017

LA16M-40

Material

POM - Polyacetal (PA hex nut)



How it works Movement of the magnetic float opens/closes a hermetically sealed contact (reed switch).

- **Details** Compact and low cost;
 - On/Off SPST output;
 - Operation can be normally open or normally closed, by rotating the switch 180°.

Typical applications • Tank liquid level control;

- Pumps automation.







Chemical products require preliminary tests to confirm compatibility.

Liquid with ferrous particles should be avoided.

Technical specifications

Maximum operating pressure Operating temperature range

-10°C to 100°C Liquid minimum density (SG) 0.76

Sealing NBR gasket

2bar

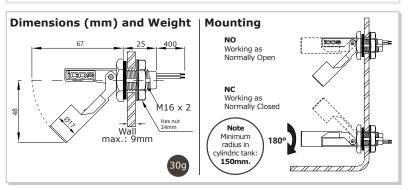
Output connection Wire 2 x 0.5mm² x 40cm

Enclousure rating IP66

Electrical contact Reed Switch 20W/VA

Contac	tor
->>> ◆ Valve	
»»—• PLC	PLC 000000000

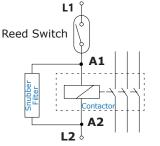
The sensors work in all voltage and current ranges displayed in the table bellow:				
Operating Voltage	Max. Switching Power	Max. Switching Current	Peak Current	
110Vac	20VA	0.2A	0.5A @20ms	
220Vac	20VA	0.1A	0.5A @20ms	
5Vdc	2.5W	0.5A	1A @20ms	
12Vdc	5W	0.5A	1A @20ms	
24Vdc	10W	0.5A	1A @20ms	
24Vac: NOT recommended				



- For cables longer than 20 meters.
- Relay coupler, timing relay, frequency inverter.

A series **resistor** must be installed. **Click and check how to install.**

Typical connection to contactor



level sensor | level switch | float level | float switch | magnetic level switch | liquid level controller

Click and Check:

Models and Prices | Datasheets | Operation Videos

Internal side mounting on tank through Ø16mm hole

Datasheet B.02/Jan2017

LA26M-40

Material

PP - Polypropylene (PA hex nut)



How it works Movement of the magnetic float opens/closes a hermetically sealed contact (reed switch).

- **Details** Compact and low cost;
 - On/Off SPST output;
 - Operation can be normally open or normally closed, by rotating the switch 180°.

Typical applications • Tank liquid level control;

- Pumps automation.







Chemical products require preliminary tests to confirm compatibility.

Liquid with ferrous particles should be avoided.

Not suitable for fuel.

Technical specifications

Maximum operating pressure Operating temperature range

-10°C to 100°C Liquid minimum density (SG) 0.68

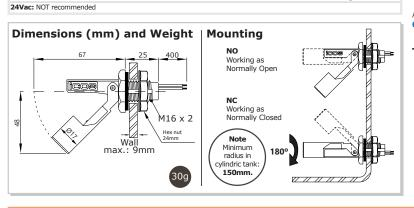
Sealing NBR gasket

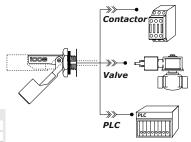
2bar

Output connection Wire 2 x 0.5mm² x 40cm Enclousure rating IP66

Electrical contact Reed Switch 20W/VA

The sensors work in all voltage and current ranges displayed in the table bellow:					
Operating Voltage	Max. Switching Power	Max. Switching Current	Peak Current		
110Vac	20VA	0.2A	0.5A @20ms		
220Vac	20VA	0.1A	0.5A @20ms		
5Vdc	2.5W	0.5A	1A @20ms		
12Vdc	5W	0.5A	1A @20ms		
24Vdc	10W	0.5A	1A @20ms		



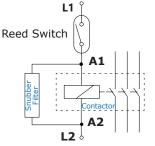


Important!

- For cables longer than 20 meters.
- Relay coupler, timing relay, frequency inverter.

A series **resistor** must be installed. **Click and check how to install.**

Typical connection to contactor



level sensor | level switch | float level | float switch | magnetic level switch | liquid level controller

Click and Check:

Models and Prices | Datasheets | Operation Videos



Internal side mounting on tank through Ø16mm hole

Datasheet B.02/Jan2017

LA36M-40

Material

PPA - Polyphthalamide (PA hex nut)



How it works Movement of the magnetic float opens/closes a hermetically sealed contact (reed switch).

- **Details** Compact and low cost;
 - On/Off SPST output;
 - Operation can be normally open or normally closed, by rotating the switch 180°.

Typical applications • Tank liquid level control;

- Pumps automation.







Chemical products require preliminary tests to confirm compatibility.

Liquid with ferrous particles should be avoided.

Technical specifications

Maximum operating pressure Operating temperature range

-10°C to 125°C Liquid minimum density (SG) 0.70

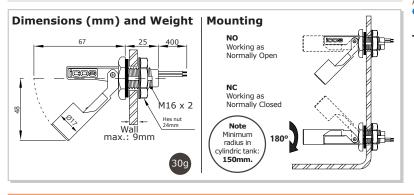
Sealing NBR gasket

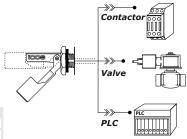
2bar

Wire 2 x 0.5mm² x 40cm Output connection Enclousure rating IP66

Electrical contact Reed Switch 20W/VA

Operating Voltage	Max. Switching Power	Max. Switching Current	Peak Current
110Vac	20VA	0.2A	0.5A @20ms
220Vac	20VA	0.1A	0.5A @20ms
5Vdc	2.5W	0.5A	1A @20ms
12Vdc	5W	0.5A	1A @20ms
24Vdc	10W	0.5A	1A @20ms






Important!

- For cables longer than 20 meters.
- Relay coupler, timing relay, frequency inverter.

A series **resistor** must be installed. **Click and check how to install.**

Typical connection to contactor



level sensor | level switch | float level | float switch | magnetic level switch | liquid level controller

Click and Check:

Models and Prices | Datasheets | Operation Videos



Internal side mounting through Ø16mm hole with sealing gasket and M12 output connection

Datasheet B.02/Jan2017

LA36-M12

Material

PPA - Polyphthalamide (PA hex nut)



How it works Movement of the magnetic float opens/closes a hermetically sealed contact (reed switch).

Details

- Compact and low cost;
- On/Off SPST output;
- Operation can be normally open or normally closed, by rotating the switch 180°.

Typical applications

- Tank liquid level control;
- Pumps automation.







Chemical products require preliminary tests to confirm compatibility.

Liquid with ferrous particles should be avoided.

Technical specifications

Maximum operating pressure 2bar -10°C to 125°C

Operating temperature range Liquid minimum density (SG) **0.70**

Sealing

Output connection

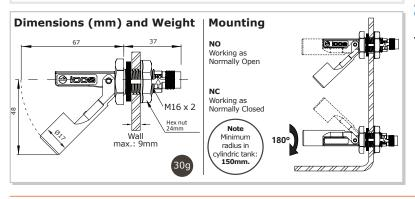
NBR gasket M12 male plug (2 pins)

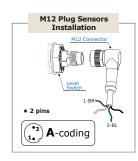
M12 female connector NOT included

Enclosure rating IP66

Electrical contact Reed Switch 20W/VA

he sensors work in all voltage and current ranges displayed in the table bellow:					
Operating Voltage	Max. Switching Power	Max. Switching Current	Peak Current		
110Vac	20VA	0.2A	0.5A @20ms		
220Vac	20VA	0.1A	0.5A @20ms		
5Vdc	2.5W	0.5A	1A @20ms		
12Vdc	5W	0.5A	1A @20ms		
24Vdc	10W	0.5A	1A @20ms		
4Vac: NOT recommended					

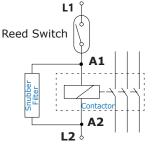




- For cables longer than 20 meters.
- Relay coupler, timing relay, frequency inverter.

A series **resistor** must be installed. **Click and check how to install.**

Typical connection to contactor



level sensor | level switch | float level | float switch | magnetic level switch | liquid level controller

Click and Check:

Models and Prices | Datasheets | Operation Videos




Internal side mounting in liquid surfaces through $\emptyset 16mm$ hole, for operation with fouling liquids

Datasheet B.02/Jan2017

LB16M-40

Material

POM - Polyacetal (PA hex nut)



How it works Movement of the magnetic float opens/closes a hermetically sealed contact (reed switch).

- **Details** Compact and low cost;
 - On/Off SPST output;
 - Operation can be normally closed.

Typical applications • Tank liquid level control;

- Pumps automation.







Chemical products require preliminary tests to confirm compatibility.

Liquid with ferrous particles should be avoided.

Technical specifications

Operating temperature range -10°C to 100°C

Liquid minimum density (SG) 0.65

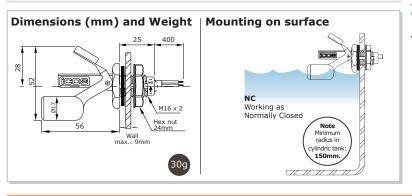
Sealing NBR gasket

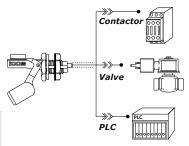
Output connection Wire 2 x 0.5mm² x 40cm

Enclousure rating IP66

Electrical contact Reed Switch 20W/VA

sensors work in	all voltage and current	t ranges displayed in the	table bellow:
Operating Voltage	Max. Switching Power	Max. Switching Current	Peak Current
110Vac	20VA	0.2A	0.5A @20ms
220Vac	20VA	0.1A	0.5A @20ms
5Vdc	2.5W	0.5A	1A @20ms
12Vdc	5W	0.5A	1A @20ms
24Vdc	10W	0.5A	1A @20ms



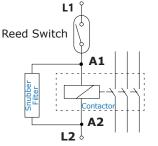


Important!

- For cables longer than 20 meters.
- Relay coupler, timing relay, frequency inverter.

A series resistor must be installed. Click and check how to install.

Typical connection to contactor



level sensor | level switch | float level | float switch | magnetic level switch | liquid level controller

Click and Check:

Models and Prices | Datasheets | Operation Videos



Internal side mounting in liquid surfaces through $\emptyset 16mm$ hole, for operation with fouling liquids

Datasheet B.02/Jan2017

LB26M-40

Material

PP - Polypropylene (PA hex nut)



How it works Movement of the magnetic float opens/closes a hermetically sealed contact (reed switch).

- **Details** Compact and low cost;
 - On/Off SPST output;
 - Operation can be normally closed.

Typical applications • Tank liquid level control;

- Pumps automation.







Chemical products require preliminary tests to confirm compatibility.

Liquid with ferrous particles should be avoided.

Not suitable for fuel.

Technical specifications

Operating temperature range -10°C to 100°C

Liquid minimum density (SG) 0.64

Sealing NBR gasket

Output connection Wire 2 x 0.5mm² x 40cm

Enclousure rating IP66

Electrical contact Reed Switch 20W/VA

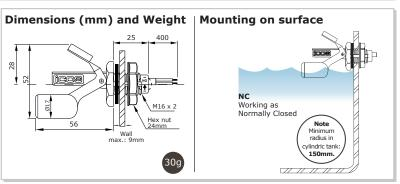
		4
Important	→»> PLC	PLC

• For cables longer than 20 meters. • Relay coupler, timing relay, frequency inverter.

A series **resistor** must be installed.

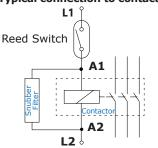
Contactor

Operating Voltage	Max. Switching Power	Max. Switching Current	Peak Current
110Vac	20VA	0.2A	0.5A @20ms
220Vac	20VA	0.1A	0.5A @20ms
5Vdc	2.5W	0.5A	1A @20ms
12Vdc	5W	0.5A	1A @20ms
24Vdc	10W	0.5A	1A @20ms



Click and check how to install.

Typical connection to contactor



level sensor | level switch | float level | float switch | magnetic level switch | liquid level controller

Click and Check:

Models and Prices | Datasheets | Operation Videos




External side mounting - 1/2"NPT thread

Datasheet B.02/Jan2017

LA12N-40

Material

POM - Polyacetal



How it works Movement of the magnetic float opens/closes a hermetically sealed contact (reed switch).

- **Details** Compact and low cost;
 - On/Off SPST output;
 - Operation can be normally open or normally closed, by rotating the switch 180°.

Typical applications • Tank liquid level control;

- Pumps automation.







Chemical products require preliminary tests to confirm compatibility.

Liquid with ferrous particles should be avoided.

Technical specifications

Maximum operating pressure Operating temperature range

Dimensions (mm) and Weight

(icos

. 18

-10°C to 100°C Liquid minimum density (SG) 0.76

Sealing Sealant tape Wire 2 x 0.5mm² x 40cm

2bar

Output connection Enclousure rating

IP66 Electrical contact Reed Switch 20W/VA

30g

The sensors work in all voltage and current ranges displayed in the table bellow:				
Operating Voltage	Max. Switching Power	Max. Switching Current	Peak Current	
110Vac	20VA	0.2A	0.5A @20ms	

Operating Voltage	Max. Switching Power	Max. Switching Current	Peak Current
110Vac	20VA	0.2A	0.5A @20ms
220Vac	20VA	0.1A	0.5A @20ms
5Vdc	2.5W	0.5A	1A @20ms
12Vdc	5W	0.5A	1A @20ms
24Vdc	10W	0.5A	1A @20ms
24Vac: NOT recommended			

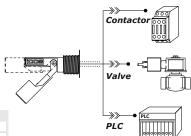
Mounting

Working as Normally Open

Working as Normally Closed

180



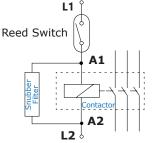


Important!

- For cables longer than 20 meters.
- Relay coupler, timing relay, frequency inverter.

A series **resistor** must be installed. **Click and check how to install.**

Typical connection to contactor



level sensor | level switch | float level | float switch | magnetic level switch | liquid level controller

Click and Check:

Models and Prices | Datasheets | Operation Videos

External side mounting - 1/2"NPT thread

Datasheet B.02/Jan2017

LA22N-40

Material

PP - Polypropylene



How it works Movement of the magnetic float opens/closes a hermetically sealed contact (reed switch).

- **Details** Compact and low cost;
 - On/Off SPST output;
 - Operation can be normally open or normally closed, by rotating the switch 180°.

Typical applications • Tank liquid level control;

- Pumps automation.







Chemical products require preliminary tests to confirm compatibility.

Liquid with ferrous particles should be avoided.

Not suitable for fuel.

Technical specifications

Maximum operating pressure Operating temperature range

-10°C to 100°C Liquid minimum density (SG) 0.68

> Sealing Sealant tape

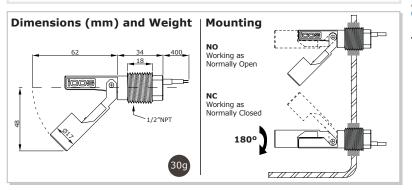
2bar

Wire 2 x 0.5mm² x 40cm Output connection Enclousure rating IP66

Electrical contact Reed Switch 20W/VA

Contactor
Valve
PLC PLC

The sensors work in all voltage and current ranges displayed in the table bellow:				
Operating Voltage	Max. Switching Power	Max. Switching Current	Peak Current	
110Vac	20VA	0.2A	0.5A @20ms	
220Vac	20VA	0.1A	0.5A @20ms	
5Vdc	2.5W	0.5A	1A @20ms	
12Vdc	5W	0.5A	1A @20ms	
24Vdc	10W	0.5A	1A @20ms	
24Vac: NOT recommended				

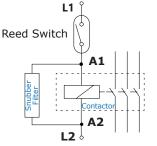


• For cables longer than 20 meters.

• Relay coupler, timing relay, frequency inverter.

A series **resistor** must be installed. **Click and check how to install.**

Typical connection to contactor



level sensor | level switch | float level | float switch | magnetic level switch | liquid level controller

Click and Check:

Models and Prices | Datasheets | Operation Videos



External side mounting - 1/2"NPT thread

Datasheet B.02/Jan2017

LA32N-40

Material

PPA - Polyphthalamide



How it works Movement of the magnetic float opens/closes a hermetically sealed contact (reed switch).

- **Details** Compact and low cost;
 - On/Off SPST output;
 - Operation can be normally open or normally closed, by rotating the switch 180°.

Typical applications • Tank liquid level control;

- Pumps automation.







Chemical products require preliminary tests to confirm compatibility.

Liquid with ferrous particles should be avoided.

Technical specifications

Maximum operating pressure 2bar

Operating temperature range -10°C to 125°C Liquid minimum density (SG) 0.70

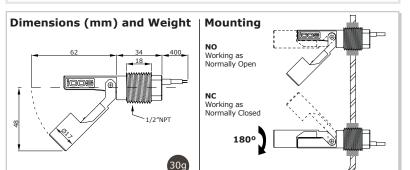
Sealing Sealant tape

Output connection Wire 2 x 0.5mm² x 40cm Enclousure rating IP66

Electrical contact Reed Switch 20W/VA

Contactor
Valve
PLC PLC

The sensors work in	The sensors work in all voltage and current ranges displayed in the table bellow:			
Operating Voltage	Max. Switching Power	Max. Switching Current	Peak Current	
110Vac	20VA	0.2A	0.5A @20ms	
220Vac	20VA	0.1A	0.5A @20ms	
5Vdc	2.5W	0.5A	1A @20ms	
12Vdc	5W	0.5A	1A @20ms	
24Vdc	10W	0.5A	1A @20ms	
24Vac: NOT recommended				




A series **resistor** must be installed.

• For cables longer than 20 meters. • Relay coupler, timing relay, frequency inverter.

Click and check how to install.

Typical connection to contactor



level sensor | level switch | float level | float switch | magnetic level switch | liquid level controller

Click and Check:

Models and Prices | Datasheets | Operation Videos



External side mounting in tank, with 1"NPT connector and M12 plug ouptput

Datasheet B.03/Jan2017

LA31N-M12

Material

PPA - Polyphthalamide



How it works Movement of the magnetic float opens/closes a hermetically sealed contact (reed switch).

Details

- Compact and low cost;
- On/Off SPST output;
- Operation can be normally open or normally closed, by rotating the switch 180°.

Typical applications

- Tank liquid level control;
- Pumps automation.







Chemical products require preliminary tests to confirm compatibility.

Liquid with ferrous particles should be avoided.

Technical specifications

Maximum operating pressure Operating temperature range Liquid minimum density (SG)

-10°C to 125°C 0.70 Sealant tape

2bar

Sealing Output connection

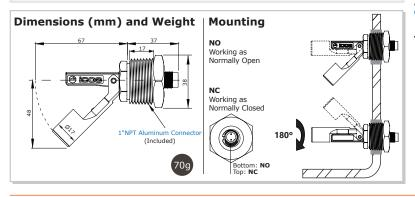
M12 male plug (2 pins) M12 female connector NOT included

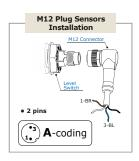
Enclosure rating **IP66**

Electrical contact

Reed Switch 20W/VA
External side - 1"NPT Aluminum Connector Mounting

The sensors work in all voltage and current ranges displayed in the table bellow:			
Operating Voltage	Max. Switching Power	Max. Switching Current	Peak Current
110Vac	20VA	0.2A	0.5A @20ms
220Vac	20VA	0.1A	0.5A @20ms
5Vdc	2.5W	0.5A	1A @20ms
12Vdc	5W	0.5A	1A @20ms
24Vdc	10W	0.5A	1A @20ms
4Vac: NOT recommended			

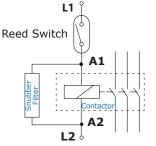




- For cables longer than 20 meters.
- Relay coupler, timing relay, frequency inverter.

A series **resistor** must be installed. **Click and check how to install.**

Typical connection to contactor



level sensor | level switch | float level | float switch | magnetic level switch | liquid level controller

Click and Check:

Models and Prices | Datasheets | Operation Videos



External side mounting in tank with 1/2"NPT thread and M12 plug output

Datasheet B.02/Jan2017

LA32-M12

Material

PPA - Polyphthalamide



How it works Movement of the magnetic float opens/closes a hermetically sealed contact (reed switch).

Details

- Compact and low cost;
- On/Off SPST output;
- Operation can be normally open or normally closed, by rotating the switch 180°.

Typical applications

- Tank liquid level control;
- Pumps automation.







Chemical products require preliminary tests to confirm compatibility.

Liquid with ferrous particles should be avoided.

Technical specifications

Maximum operating pressure 2bar -10°C to 125°C

Operating temperature range

Liquid minimum density (SG) **0.70**

Sealing

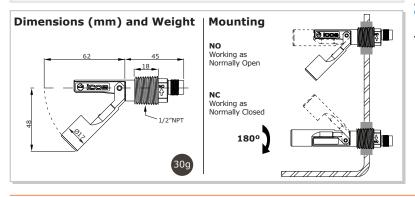
Output connection M12 male plug (2 pins) M12 female connector NOT included

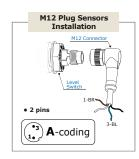
Sealant tape

Enclosure rating IP66

Electrical contact Reed Switch 20W/VA

Operating Voltage	Max. Switching Power	Max. Switching Current	Peak Current
110Vac	20VA	0.2A	0.5A @20ms
220Vac	20VA	0.1A	0.5A @20ms
5Vdc	2.5W	0.5A	1A @20ms
12Vdc	5W	0.5A	1A @20ms
24Vdc	10W	0.5A	1A @20ms






- For cables longer than 20 meters.
- Relay coupler, timing relay, frequency inverter.

A series **resistor** must be installed. **Click and check how to install.**

Typical connection to contactor



level sensor | level switch | float level | float switch | magnetic level switch | liquid level controller

Click and Check:

Models and Prices | Datasheets | Operation Videos

External side mounting with NBR compression gasket through Ø22mm hole

Datasheet B.04/Jan2017

LA322E-40

Material

PPA - Polyphthalamide (PA hex nut)



How it works Movement of the magnetic float opens/closes a hermetically sealed contact (reed switch).

- **Details** Compact and low cost;
 - On/Off SPST output;
 - Operation can be normally open or normally closed, by rotating the switch 180°;
 - Mounting in thin wall tank or closed tanks;
 - Detect level of liquids in pipes.

Typical applications • Tank liquid level control;

- Pumps automation.







Chemical products require preliminary tests to confirm compatibility.

Liquid with ferrous particles should be avoided.

Technical specifications

Maximum operating pressure Operating temperature range -10°C to 125°C

Liquid minimum density (SG) 0.70

Sealing

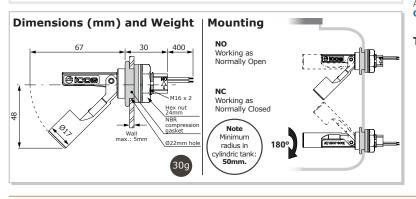
Output connection Enclousure rating IP66

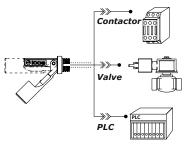
NBR compression gasket Wire 2 x 0.5mm² x 40cm

2bar

Electrical contact Reed Switch 20W/VA

he sensors work in all voltage and current ranges displayed in the table bellow:			
Operating Voltage	Max. Switching Power	Max. Switching Current	Peak Current
110Vac	20VA	0.2A	0.5A @20ms
220Vac	20VA	0.1A	0.5A @20ms
5Vdc	2.5W	0.5A	1A @20ms
12Vdc	5W	0.5A	1A @20ms
24Vdc	10W	0.5A	1A @20ms
/ac: NOT recommended			






Important!

- For cables longer than 20 meters.
- Relay coupler, timing relay, frequency inverter.

A series **resistor** must be installed. **Click and check how to install.**

Typical connection to contactor



level sensor | level switch | float level | float switch | magnetic level switch | liquid level controller

Click and Check:

Models and Prices | Datasheets | Operation Videos

External side mounting through Ø22mm hole with **compression** gasket and M12 plug output

Datasheet B.03/Jan2017

LA322E-M12

Material

PPA - Polyphthalamide (PA hex nut)



How it works Movement of the magnetic float opens/closes a hermetically sealed contact (reed switch).

- **Details** Compact and low cost;
 - On/Off SPST output;
 - Operation can be normally open or normally closed, by rotating the switch 180°;
 - Mounting in thin wall tank or closed tanks;
 - Detect level of liquids in pipes.

Typical applications • Tank liquid level control;

- Pumps automation.







Chemical products require preliminary tests to confirm compatibility.

Liquid with ferrous particles should be avoided.

Technical specifications

Maximum operating pressure Operating temperature range Liquid minimum density (SG) **0.70**

Sealing

Output connection

-10°C to 125°C

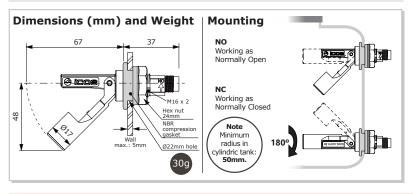
NBR compression gasket M12 male plug (2 pins)

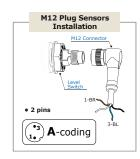
M12 female connector NOT included Enclousure rating IP66

Electrical contact Reed Switch 20W/VA

2bar

Operating Voltage	Max. Switching Power	Max. Switching Current	Peak Current
110Vac	20VA	0.2A	0.5A @20ms
220Vac	20VA	0.1A	0.5A @20ms
5Vdc	2.5W	0.5A	1A @20ms
12Vdc	5W	0.5A	1A @20ms
24Vdc	10W	0.5A	1A @20ms



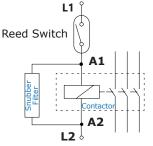


Important!

- For cables longer than 20 meters.
- Relay coupler, timing relay, frequency inverter.

A series **resistor** must be installed. **Click and check how to install.**

Typical connection to contactor



level sensor | level switch | float level | float switch | magnetic level switch | liquid level controller

Click and Check:

Models and Prices | Datasheets | Operation Videos



External side mounting with NBR compression gasket through Ø22mm hole

Datasheet B.03/Jan2017

LF122E-40

Material

POM - Polyacetal (PA hex nut)



How it works Movement of the magnetic float opens/closes a hermetically sealed contact (reed switch).

- **Details** Compact and low cost;
 - On/Off SPST output;
 - Operation can be normally open or normally closed, by rotating the switch 180°;
 - Mounting in thin wall tank or closed tanks;
 - Detect level of liquids in pipes and coolant expansion tanks.

Typical applications • Tank liquid level control;

- Water level monitoring for radiator coolant reservoirs.







Chemical products require preliminary tests to confirm compatibility.

Liquid with ferrous particles should be avoided.

Not suitable for fuel.

Technical specifications

Maximum operating pressure Operating temperature range Liquid minimum density (SG)

Sealing Output connection

Enclousure rating IP66

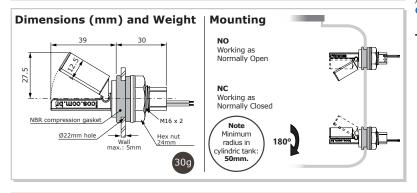
2bar -10°C to 100°C

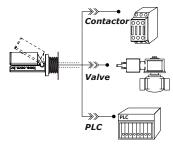
0.85

NBR compression gasket Wire 2 x 0.5mm² x 40cm

Electrical contact Reed Switch 20W/VA

The sensors work in all voltage and current ranges displayed in the table bellow:			
Operating Voltage	Max. Switching Power	Max. Switching Current	Peak Current
110Vac	20VA	0.2A	0.5A @20ms
220Vac	20VA	0.1A	0.5A @20ms
5Vdc	2.5W	0.5A	1A @20ms
12Vdc	5W	0.5A	1A @20ms
24Vdc	10W	0.5A	1A @20ms
4Vac: NOT recommended			

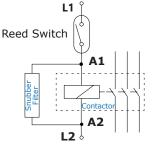




- For cables longer than 20 meters.
- Relay coupler, timing relay, frequency inverter.

A series **resistor** must be installed. **Click and check how to install.**

Typical connection to contactor



level sensor | level switch | float level | float switch | magnetic level switch | liquid level controller

Click and Check:

Models and Prices | Datasheets | Operation Videos



External side mounting through Ø22mm hole with **compression** gasket and M12 plug output

Datasheet B.01/Mar2017

LF322E-M12

Material

PPA - Polyphthalamide (PA hex nut)



How it works Movement of the magnetic float opens/closes a hermetically sealed contact (reed switch).

- **Details** Compact and low cost;
 - On/Off SPST output;
 - Operation can be normally open or normally closed, by rotating the switch 180°;
 - Mounting in thin wall tank or closed tanks;
 - Detect level of liquids in pipes and small storage tanks.

Typical applications • Tank liquid level control;

- For narrow water tanks and thin-walled containers.







Chemical products require preliminary tests to confirm compatibility.

Liquid with ferrous particles should be avoided.

Technical specifications

Maximum operating pressure Operating temperature range Liquid minimum density (SG) **0.66**

Sealing

Output connection

NBR compression gasket

-10°C to 125°C

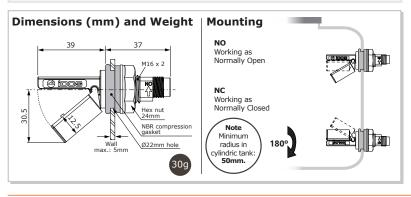
M12 male plug (2 pins) M12 female connector NOT included

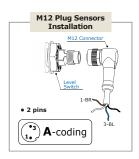
Enclousure rating IP66

Electrical contact Reed Switch 20W/VA

2bar

he sensors work in all voltage and current ranges displayed in the table bellow:			
Operating Voltage	Max. Switching Power	Max. Switching Current	Peak Current
110Vac	20VA	0.2A	0.5A @20ms
220Vac	20VA	0.1A	0.5A @20ms
5Vdc	2.5W	0.5A	1A @20ms
12Vdc	5W	0.5A	1A @20ms
24Vdc	10W	0.5A	1A @20ms



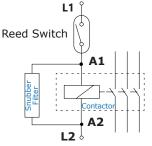


Important!

- For cables longer than 20 meters.
- Relay coupler, timing relay, frequency inverter.

A series **resistor** must be installed. **Click and check how to install.**

Typical connection to contactor



level sensor | level switch | float level | float switch | magnetic level switch | liquid level controller

Click and Check:

Models and Prices | Datasheets | Operation Videos



External side mounting - 1/2"NPT thread, with thread for conduit or connection head

Datasheet B.02/Jan2017

LA32N2-40

Material

PPA - Polyphthalamide



How it works Movement of the magnetic float opens/closes a hermetically sealed contact (reed switch).

- **Details** Compact and low cost;
 - On/Off SPST output;
 - Operation can be normally open or normally closed, by rotating the switch 180°.

Typical applications • Tank liquid level control;

- Pumps automation.







Chemical products require preliminary tests to confirm compatibility.

Liquid with ferrous particles should be avoided.

Technical specifications

Maximum operating pressure Operating temperature range

-10°C to 125°C Liquid minimum density (SG) 0.70

> Sealing Sealant tape

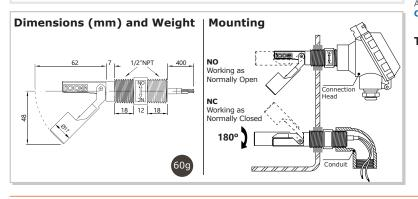
2bar

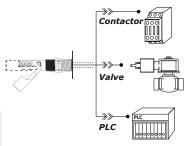
Wire 2 x 0.5mm² x 40cm Output connection

Enclousure rating IP66

Electrical contact Reed Switch 20W/VA

Operating Voltage	Max. Switching Power	Max. Switching Current	Peak Current
110Vac	20VA	0.2A	0.5A @20ms
220Vac	20VA	0.1A	0.5A @20ms
5Vdc	2.5W	0.5A	1A @20ms
12Vdc	5W	0.5A	1A @20ms
24Vdc	10W	0.5A	1A @20ms



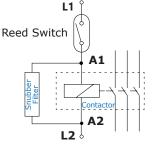


Important!

- For cables longer than 20 meters.
- Relay coupler, timing relay, frequency inverter.

A series **resistor** must be installed. **Click and check how to install.**

Typical connection to contactor



level sensor | level switch | float level | float switch | magnetic level switch | liquid level controller

Click and Check:

Models and Prices | Datasheets | Operation Videos



How it works Movement of the magnetic float opens/closes a hermetically sealed contact (reed switch).

Details

- On/Off SPST output;
- Operation can be normally open or normally closed, by rotating the switch 180°.

Typical applications

- Tank liquid level control;
- Pumps automation.







Chemical products require preliminary tests to confirm compatibility.

Liquid with ferrous particles should be avoided.

Technical specifications

Maximum operating pressure Operating temperature range -10°C to 125°C

Liquid minimum density (SG) 0.70

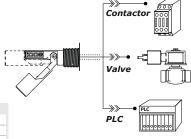
Enclosure rating IP66 Electrical contact Reed Switch 20W/VA

2bar

Sealing Sealant tape

Output connection DIN 43650 Conector - B

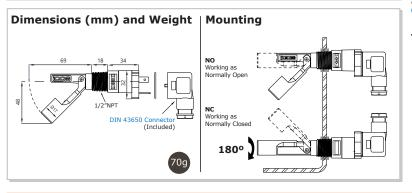
The sensors work in all voltage and current ranges displayed in the table bellow					
Operating Voltage	Max. Switching Power	Max. Switching Current	Peak Current		
110Vac	20VA	0.2A	0.5A @20ms		
220Vac	20VA	0.1A	0.5A @20ms		
5Vdc	2.5W	0.5A	1A @20ms		
12Vdc	5W	0.5A	1A @20ms		
24Vdc	10W	0.5A	1A @20ms		

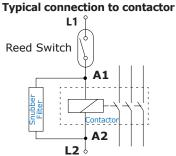


Important!

- For cables longer than 20 meters.
- Relay coupler, timing relay, frequency inverter.

A series **resistor** must be installed. **Click and check how to install.**





level sensor | level switch | float level | float switch | magnetic level switch | liquid level controller

Click and Check:

24Vac: NOT recommended

Models and Prices | Datasheets | Operation Videos



Vertical Level Switch for liquids

Internal vertical mounting through Ø16mm hole, with

Datasheet B.03/Jan2017

LC26M-40

Material

PP - Polypropylene (PA hex nut)











How it works Movement of the magnetic float opens/closes a hermetically sealed contact (reed switch).

- **Details** Compact and low cost;
 - On/Off SPST output;
 - Work as normally open or normally closed, by inverting float position.

Typical applications • Tank liquid level control;

- Pumps automation.







Chemical products require preliminary tests to confirm compatibility.

Liquid with ferrous particles should be avoided.

Not suitable for fuel.

Technical specifications

Maximum operating pressure 2bar Operating temperature range Liquid minimum density (SG)

0.70 Sealing **NBR** gasket

Output connection

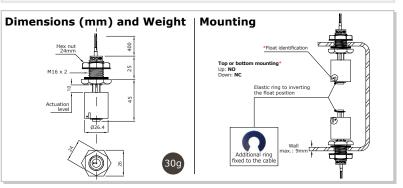
Wire 2 x 0.5mm² x 40cm

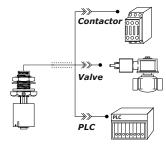
Enclousure rating IP66

Electrical contact Reed Switch 20W/VA

Operating Voltage	Max. Switching Power	Max. Switching Current	Peak Current
110Vac	20VA	0.2A	0.5A @20ms
220Vac	20VA	0.1A	0.5A @20ms
5Vdc	2.5W	0.5A	1A @20ms
12Vdc	5W	0.5A	1A @20ms
24Vdc	10W	0.5A	1A @20ms

-10°C to 90°C






Important!

- For cables longer than 20 meters.
- Relay coupler, timing relay, frequency inverter.

A series **resistor** must be installed. **Click and check how to install.**

Typical connection to contactor



level sensor | level switch | float level | float switch | magnetic level switch | liquid level controller

Click and Check:

Models and Prices | Datasheets | Operation Videos